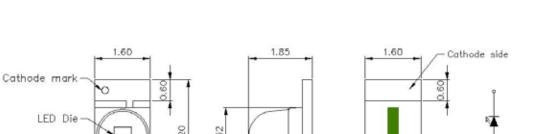
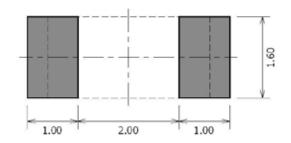


SPECIFICATION CSD126AB2C

PACKAGE OUTLINES





Notes:

- 1. All dimensions are in millimeters (inches).
- 2. Tolerance is \pm 0.25mm (0.01") unless otherwised noted.
- 3. Specifications are subject to change without notice.

Part Number	Chip Material	Color of Emission	Lens Type	Viewing Angle
CSD126AB2C	InGaN	Blue	Water Clear	20°



ChromeLED Corp. reserves the right to make changes at any time in order to supply the best product possible. The most current version of this document will always be available at: www.chromeled.com

Polarity



ABSOLUTE MAXIMUM RATINGS

(TA=25°C)

Parameter	Symbol	Max Rating	Unit	
Forward Current	lF	20	mA	
Reverse Current @ 5V	lR	10	μΑ	
Power Dissipation	Pd	78	mW	
Operating Temperature Range	Тор	-40~+85	°C	
Storage Temperature Range	Тѕтс	-40~+100	°C	
Peak Pulsing Current (1/10 duty f = 10KHz)	lFP	60	mA	
Soldering Temperature	TsoL	Max 260°C for 10 sec Max		

OPTICAL-ELECTRICAL CHARACTERISTICS

(TA=25°C)

Doromotor	Symbol	Toot Condition	Value			Lloit
Parameter	Symbol	Test Condition	Min	Тур	Max	Unit
Luminous Intensity	lv	IF = 20mA	360	715	-	mcd
Forward Voltage	VF	IF = 20mA	1	3.3	3.9	V
Reverse Leakage Current	lR	VR = 5V	-	10	-	μΑ
Viewing Angle at 50% Iv	201/2	IF = 20mA	ı	20	-	Deg
Peak Wavelength	λР	IF = 20mA	-	468	1	nm
Dominant Wavelength	λD	IF = 20mA	-	470	-	nm

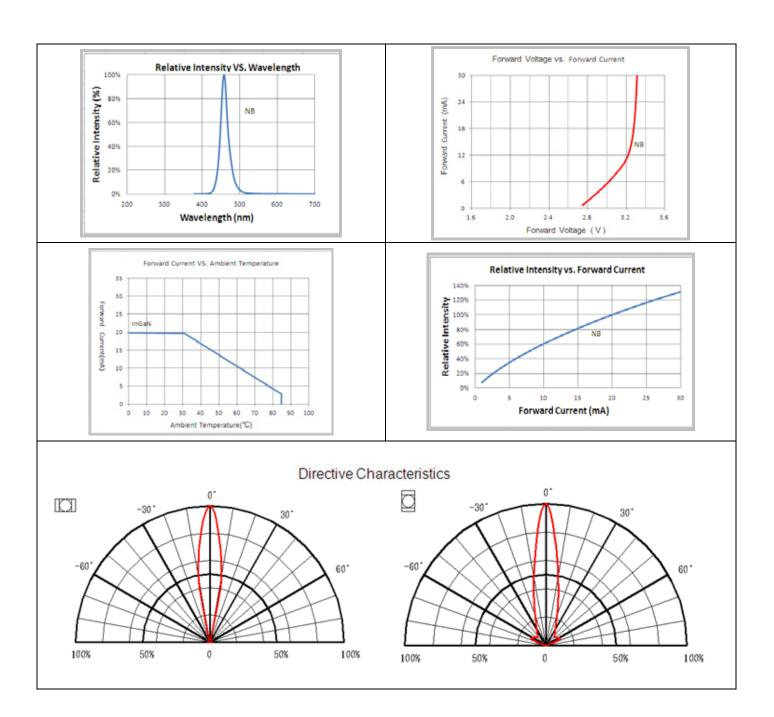
^{*}Tolerance of viewing angle: -10 / +5 deg.



ChromeLED Corp. reserves the right to make changes at any time in order to supply the best product possible. The most current version of this document will always be available at: www.chromeled.com



OPTICAL CHARACTERISTIC CURVES

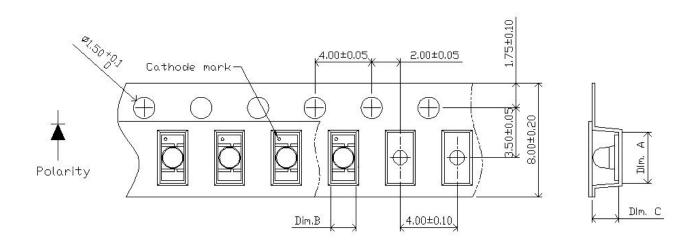




ChromeLED Corp. reserves the right to make changes at any time in order to supply the best product possible. The most current version of this document will always be available at: www.chromeled.com

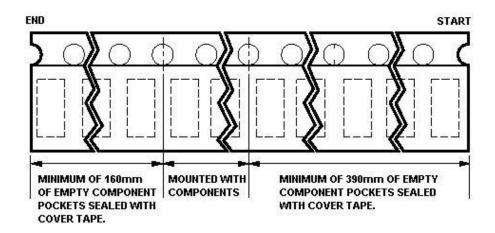


PACKAGING SPECIFICATION



Dim. A	Dim. B	Dim. C	Q'ty/Reel
3.37±0.1	1.78±0.1	2.17±0.1	2K

Unit: mm :







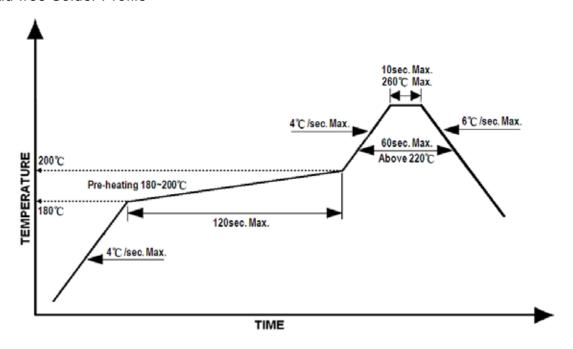
SOLDERING CONDITIONS

Reflow Soldering

Recommend soldering paste specifications:

- 1. Operating temp.: Above 220 °C ,60sec
- 2. Peak temp.:260 ^OCMax.,10sec Max.
- 3. Never take next process until the component is cooled down to room temperature after reflow.
- 4. The recommended reflow soldering profile (measuring on the surface of the LED terminal) is following:

Lead-free Solder Profile



Reworking

- Rework should be completed within 5 seconds under 260 °C.
- The iron tip must not come in contact with the copper foil.
- Twin-head type is preferred.

